The Choice of Architects



C-Mine - Genk, Belgiun



ISO 9001 & ISO 14001 Certified

32 YEARS OF EXCELLENCE

ТорСег

Sustainability & Environmental Statement

TopCer has long been committed to environmental friendly operations in the conception, manufacturing and trading of Unglazed Porcelain wall and floor tiles. TopCer ensures sustainability along production processes in accordance with standards and legal requirements, and simultaneously making sure that we meet client's needs and expectations.

Environmental awareness is present throughout all TopCer products lifecycle (please see our Environmental Product Declaration at our website www.topcer.com/general_data.php) namely:

- Best practices adoption of environmental management for continuous improvement and pollution prevention;
- Assuring that all raw materials used in the production process come from environmental conscious suppliers, preferably from suppliers with environmental certification;
- Committing ourselves to reduce energy consumption in all stages of our product life cycle;
- Ensuring that the sludge from water waste treatment and crushed porcelain pieces generated in our manufacturing process are re-used by a licensed waste operator in the production of structural ceramics as these residues due to the technical characteristics of Unglazed Porcelain Tiles cannot be re-integrated in production process;
- Encouraging the recycling of other types of waste in the main areas where they are produced, by disposal bins with appropriate labeling, in order to support and perform the separation of several types of plastic, cardboard and paper, paper and plastic cups, wood, etc. Assuring that the recycling of each type of waste occurs through licensed organizations specialized in respective fields.

TopCer Environmental Management System is certified by ISO 14001 as well as TopCer Quality Management System by ISO 9001.







TopCer

Founded in 1991, TopCer is an established worldwide brand, well known by the quality of their unique and innovative products.

TopCer is specialised in the manufacturing of Unglazed Porcelain Tiles in small modular sizes (10x10, 7.5x15, 15x15, 10x30 and 30x30) in various textures and shapes, complemented by a considerable line of matching trim pieces (49), all available in 30 colours.

The continuous research of traditional sizes, components and patterns used in the last two centuries, led Topcer to develop the collections "Victorian Designs and Borders" and "Contemporaneous Series", which offer traditional and modern innovative designs, back mesh mounted in modular sheets. These made possible in some markets to develop specific niches for their use in Palaces, Museums, Hotels, Restaurants and Pubs, Cruise Ships, private homes, restoration of old floors, etc.

TopCer tiles, due to their high breaking strengh, resistance to wear frost and non-slipping properties, are mostly used in all type of highly demanding areas.



Merit, Excellence and Leadership award winner



Carlos R. Miguel Managing Director, TopCer

PME excelência since 2011















PME líder since 2008











Indústria de Cerâmica, S.A.

Colour Program



Colour's accuracy is limited by the print of this catalogue.



Stock Availability

(standard thickness 8 - 8.5 mm)

					RC	DD	RT	SS						RT
				10x10	10x10	10x10	10x10	10x10	10x10	10x10				
			ഗ	FREE T	0000								Con 93	ed
			SIZES										Discol	FILITION
SERIES	COLOUR	S		15x15	15x15	15x15	15x15	15x15	OCT	HEX	7.5x15	10x30	30x30	30x30
	01	Beige		•	•	•	•	•	•	•	•	•		
	02	Speckled Grey		•	•	•	•	•	0	0	0	0		
	03	Yellow		•	•	•	•	•	•	•	•	•		
0 : 1	05	Old Rose		•	•	•	•	•	•	•	•	•		
Series 1	06	Light Grey (Brown	n.]	•	•	•	•	•	•	•	•	•		
	08	Granite Rose		•	•	•	•	•	0	0	0	0		
	09	Granite Grey		•	•	•	•	•	0	0	0	0		
	17	Speckled Brown		•	•	•	•	•	0	0	•	•		
Series 2	10	Granite Burgundy		•	•	•	•	•	0	0	0	0		
	24	Speckled Black/W	/hite	•	•	•	•	•	0	0	•	•		
	07	1:1:0 (5)												
	07	Light Grey (Blue)		•	•	•	•	•	•	•	•	•		
	12 14	Granite Blue Black		•	•	•	•	•	•	•	•	•		
	19	Pink		•	•	•	•	•	•	•	•	•		
Series 3	20	Brick-red		•	•	•	•	•	•	•	•	•		
	21	Ochre Yellow		•	•	•	•	•	•	•	•	•		
	22	Granite Green		•	•	•	•	•	0	0	0	0		
	28	Light Green		•	•	•	•	•	•	•	•	•		
	30	Dark Grey		•	•	•	•	•	•	•	•	•		
	04	Caramel		•	•	•	•	•	•	•	•	•		
	13	Turquoise		•	•	•	•	•	•	•	•	•		
	15	Medium Grey		•	•	•	•	•	•	•	•	•		
Series 4	16	White		•	•	•	•	•	•	•	•	•		
	26	Speckled White		•	•	•	•	•	0	0	0	•		
	27	Light Blue		•	•	•	•	•	•	•	•	•		
	29	Coffee Brown		•	•	•	•	•	•	•	•	•		
	11	Blue (Cobalt)		•	•	•	•	•	•	•	•	•		
	18	Dark Green		•	•	•	•	•	•	•	•	•		
Series 5	23	Speckled Yellow		•	•	•	•	•	0	0	0	0		
	25	Yellow (Lemon)		•	•	•	•	•	•	0	0	0		
		, , , ,												

[[]ullet] Means that we carry regular stocks. Orders are accepted for the minimum quantity of 1 carton.

If there is an enquiry for a small quantity of a specific colour/size/texture/thickness/shape that is not in the above list of regular stocks, please contact us to check if there is any material left from past productions.

⁽o) Means that colour is not available in the above sizes/textures/thickness but can become available at request subjected to a minimum order quantity of 500m² (Customers must purchase any extra materials obtained in 1st quality for these customised orders, until the maximum of 10% of the ordered quantity).

Sizes & Shapes Smooth Textures

10 x 10 Loose



96x96x8

10 x 10 on mesh Sheet 30x30 (4 mm joint)



296x296x8

10 x 10 Octagon



96x96x8

10 x 10 Octagon with Dot 3x3 Sheet 30x30 (4 mm joint)



296x296x8

10 x 10 Hexagon



100x115x8

10 x 30

30 x 30



296x296x8.5

96x296x8





15 x 15



146x146x8



Sizes Textured Surfaces M(cm) / W(mm)

RT



96x96x8.5

15 x 15



146x146x8.5



296x296x8.5

SS



96x96x8.5

15 x 15



146x146x8.5

RC



96x96x8.5

15 x 15



146x146x8.5

DD

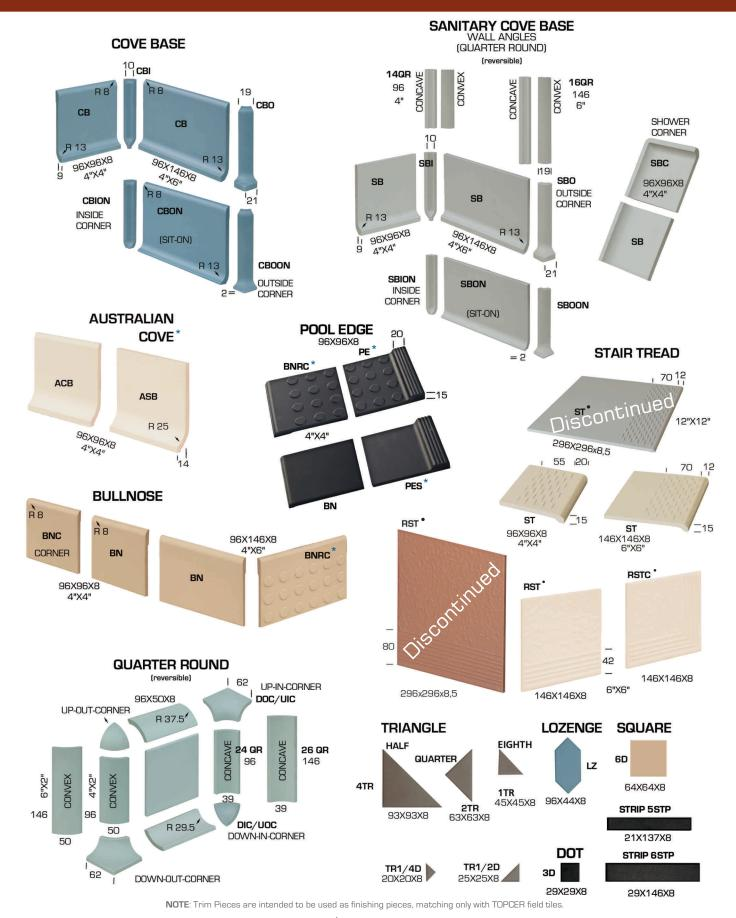


15 x 15

146x146x8.5

Trim Pieces

(mm)




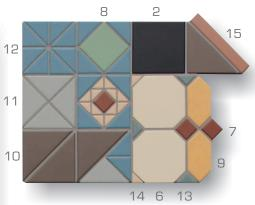


[•] Orders for Stair Treads ST and RST size 30x30 (296x296x8,5mm), RSTand RSTC size 15x15 [146x146x8mm] are only accepted after stock availability confirmation.

Modular Sizes

(4mm standard joints)





- 1 4"x12" 10x30 (96x296x8mm)
- 2 4"x4" 10x10 (96x96x8mm)
- 3 6"x6" 15x15 (146x146x8mm)
- 4 3"x6" 7,5x15 (71x146x8mm)
- 5 6STP 29x146x8mm (MIAMI 30x30)
- 6 OCT 10x10 (96x96x8mm)

- 7 3D 29x29x8mm
- 8 6D 64x64x8mm
- 9 LZ 96x44x8mm
- 10 4TR 93x93x8mm
- 11 2TR 63x63x8mm
- 12 1TR 45x45x8mm
- 13 TR1/2D 25x25x8mm
- 14 TR1/4D 20x20x8mm
- 15 5STP 21x137x8mm



Smooth

References



OPZ - Geel, Belgium



C-Mine - Genk, Belgium





WZC Menos - Genk, Belgium



St. Joseph Hospital - Berlin, Germany



Smooth



Telenet HQ - Mechelen, Belgium



Story Ravintola - Helsinki, Finland



Boulangerie Paul - Orly, France



Restaurant Bar, Sweden



Pivovar - Kaliningrad, Russia



Nando's Restaurant - Colchester, UK





Lido, Latvia





Smooth



Fire brigade premises - Lisse, the Netherlands



Headquarters "Gasuni" - Groningen, the Netherlands




Cabrillo Boulevard - Santa Barbara, CA - USA



Woerden station, the Netherlands





Youth Hostel - Kortrijk, Belgium



Restaurant Vertigo - New York, USA



Comprehensive school - Ultrecht, the Netherlands



Private residence - Milan, Italy



Casa da Música - Oporto, Portugal



Gelredome Stadium - Arnhem, the Netherlands



Textured





Swimming Pool Complex - Vetelin, Finland





Swimming Pool Complex - Aulanko, Finland



Municipal Swimming Pool - Tammisaari, Finland



Kinsmead Pool, UK





Thermal Spa - Luso, Portugal



Caribia Hotel - Turku, Finland




Thermal Spa - Cabeço de Vide, Portugal






Mariebad Spa & Bad - Alands, Finland






Swimming Pool Complex - Ulvila, Finland







Swimming Pool Complex - Someron, Finland






Swimming Pool Complex - Someron, Finland







Burj Al Arab Helipad - Dubai, UAE



Centro Mariano - Fátima, Portugal



Packing

ESS		CARTO	ON / BOX		PALLET								
THICKNESS		Sizes			Sheets 30x30	Measurements (cm)	Cartons	Sq.mts	Gross Weight (kgs)				
		Mesh mounted											
		SMOOTH	126	1.26	14	120x100x78 H (B)	60	75.60	1290				
		DD	"	"	"	II .	"	=	1220				
		RC	"	"	"	II .	"	=	1260				
		RT	"	"	п	II .	"	=	1280				
		SS	"	"	"	п	"	=	1300				
		OCT with DOT	"	"	"	120x100x94 H (B)	54	68.04	1170				
	10x10 4"x4"	Loose											
	4 14	SMOOTH	100	1.00	-	120x80x65 H (A)	60	60	1050				
		OCT	"	"	-	ıı .	"	II .	940				
		DD	"	"	_	120x80x75 H (A)	"	II .	990				
E		RC	"	"	-	"	"	=	1000				
8 mm		RT	"	"	-	"	"	"	1010				
		SS	"	"	-	"	"	"	1020				
		HEXAGON	п	0.92	-	120x80x80 H (A)	54	49.68	890				
	7.5x15	Loose											
	3"x6"	SMOOTH	100	1.125	-	120x80x80 H (A)	60	67.50	1170				
		Loose											
		SMOOTH	50	1.125	_	120x80x80 H (A)	60	67.50	1180				
		DD	"	"	-	120x80x90 H (A)	65	73.125	1270				
		RC	"	"	_	II .	"	"	1290				
		RT	п	"	-	II .	"	=	1290				
	15x15	SS	п	"	-	II .	"	=	1340				
	6"x6"	Loose											
		SMOOTH	34	0.765	_	120x80x90 H (A)	75	57.375	1490				
E		DD	36	0.81	-	"	65	52.65	1360				
2 mm		RC	"	"	-	II .	"	=	1380				
12		RT	"	"	_	п	"	=	1400				
		SS	"	"	_	п	"	=	1410				
	10x30	Loose	1						•				
_	4"x12"	SMOOTH	34	1.02	-	120x80x75 H (A)	60	61.2	1060				
mm		Loose	1	1					-				
ω	30x30 12"x12"	SMOOTH	11	0.99	-	120x80x75 H (A)	60	59.40	1150				
	16 X12"	RT	"	п	-	"	II .	II .	1090				
$\overline{}$		1	1	1		l							

				20 FEET C	ONTAINER		TRUCK /	CAMION
			191	tons	21.5	tons	24 tons	
THICKNESS	Sizes		Pallet	Sq.mts.	Pallet	Sq.mts.	Pallet	Sq.mts.
		Mesh mounted						
		SMOOTH, DD, RC, RT, SS	14 (B)	1058.4	16 (B)	1209.6	18 (B)	1360.8
	10x10 4"x4"	Loose						
		SMOOTH	18 (A)	1080	21 (A)	1260	23 (A)	1380
		DD, RC, RT, SS	18 (A)	1080	21 (A)	1260	23 (A)	1380
⊱	7.5x15 / 3"x6"	Loose						
8 mm	15x15 / 6"x6"	SMOOTH	16 (A)	1080	18 (A)	1215	20 (A)	1350
Ι ω	15x15	Loose						
	6"x6"	DD, RC, RT, SS	14 (A)	1023.75	16 (A)	1170	18 (A)	1316.25
	10x30	Loose						
	4"x12"	SMOOTH	18 (A)	1101.6	21 (A)	1285.2	22 (A)	1346.4
	30x30	Loose						
	12"x12"	SMOOTH, RT	17 (A)	1009.8	19 (A)	1128.6	21 (A)	1247.4

Detailed packing of all TopCer products is available at http: www.topcer.com / General Data / Detailed Packing

⁽B) EURO PALLET - EPAL $2-\mathrm{size}\ 1200\mathrm{x}1000\mathrm{mm}$ (aprox $30\ \mathrm{Kg}$)



⁽A) EURO PALLET - EPAL 1 — size 1200x800mm (aprox 27 Kg)

Technical Data

Unglazed porcelain tiles — ISO 13006 and EN 14411 - Annex G - Group Bla									
SIZES:	M(=N)	10x10	10x30	7.5x15	15x15	30x30	DESIGNING ,		
SIZES.	W	96x96x8	96x296x8	71x146x8	146x146x8	296x296x8.5	COMPONENTS ^{a)}		
a) Including 6STP (W/29v146vR) 5STP (W/21v137vR) 6D (W/64v64vR) 3D (W/29v29vR) 17 (W/96v44v52vR) TR (W/93v93vR) W/64v64vR W/25v25vR v W/20v20vR)									

a) Including 6STP (W29x146x8), 5STP ((vv29x29x8), LZ (W						
PHYSICAL PROPERTIES	TEST STANDARD		REQUIREMENTS		TOPCER VALUE			
DIMENSION AND SURFACE QUALITY:		N< 7 cm	7 cm≤N<15 cm	N≥15 cm				
Length and width	ISO 10545-2	± 0,5 mm	± 0,9 mm	± 0,6% / ± 2,0 mm	Conforms			
Thickness	ISO 10545-2	± 0,5 mm	± 0,5 mm	\pm 5,0% / \pm 0,5 mm	Conforms			
Straightness of sides	ISO 10545-2	No testing	± 0,8 mm	\pm 0,5% $/$ \pm 1,5 mm	Conforms			
Rectangularity	ISO 10545-2	No testing	± 0,8 mm	\pm 0,5% $/$ \pm 2,0 mm	Conforms			
Surface flatness, (curvature and warpage)	ISO 10545-2	No testing	± 0,8 mm	\pm 0,5% $/$ \pm 2,0 mm	Conforms			
Surface quality	ISO 10545-2		≥ 95%		Conforms			
PRODUCT QUALITY AND DURABILITY:								
Water absorption	ISO 10545-3		≤ 0,5%		Conforms			
Breaking strength	ISO 10545-4		≥ 1300 N		≥ 1800 N			
Modulus of rupture	ISO 10545-4		≥ 35 N/mm ²		≥ 50 N/mm²			
Impact resistance	ISO 10545-5		Declared Value		No visible defects			
Resistance to deep abrasion (unglazed tiles)	ISO 10545-6		≤ 175 mm³		123 mm³			
Coefficient of linear thermal expansion	ISO 10545-8		Declared Value		5,6 x 10 ⁻⁶ °C ⁻¹			
Thermal shock resistance	ISO 10545-9		No visible defects		Conforms			
Moisture expansion	ISO 10545-10		Declared Value		< 0,1 mm/m			
Frost resistance	ISO 10545-12		No visible defects		Conforms			
Resistance to chemicals	ISO 10545-13		No visible defects		Conforms			
Resistance to staining	ISO 10545-14		No permanent stainin	g	Conforms			
SLIP RESISTANCE: (For the designing com	•	l or better than size	10x10 smooth)					
			,					
	Dynamic Coefficient of Fr	VALUES:						
	ASTM - ANSI A 137.1-2012	0.62	10x10 / 4"x4 Plain Fi	nish (smooth)				
	(INTERTEK - CA)	0.65	10x10 / 4"x4 Riven (F	,				
	AS 4586:2013 Apendix B		,	•				
	(ATTAR - AU)	0.65	10x10 / 4"x4 Plain Fir	iish (smooth)				
	Wet Pendulum Slip Resis	tance						
	AS 4586:2013 Apendix A	47	10v10 / 4ll-4 DL-1 E	ijah (amaath)				
	(ATTAR - AU)	4/		10x10 / 4"x4 Plain Finish (smooth)				
		VALUES:						
	Pendulum (Slider 96)	DRY V	VET SIZES / SURFAC	E TEXTURE				
Areas with footwear	,	62 - 71 42	,	,				
AI COS WIGH HOUWEON					, ,			
			39 10x10 Octagon Wil	h 3x3 dot Plain finish (sn sin finish (smooth)	noomj			
	CEN/TS 16165 : 2016 (Annex C)		0	, ,	und stude (RC) finish			
		l '	•					
		· ·						
		l '	•	, ,				
		03/0/ 53		nish / 15x15 Riven (RT)	IIIIIOII			
	Pendulum (Slider 57)	PVT C	lass SIZES / SURFAC	E TEXTURE				
	UNE 41901 : 2017 EX	37 / 39	2 10x10 colour 16 /	10x10 colour 28 Plain	finish (smooth)			
	(SPAIN)	29 - 32	1 10x10 other colou	rs; 10x10 Octagon; 10x1	10 Hexagon Plain finish (smooth)			
	(OI AIIV)	26 - 35	1 7,5x15; 15x15; 10	x30; 30x30 Plain finish ((smooth)			
	PVT Class	57 / 53	3 10x10 Round stud	s (RC) finish / 15x15 Ro	ound studs (RC) finish			
	R _d ≤15 = 0	64 / 58	3 10x10 Square stud	ds (SS) finish / 15x15 Sq	uare studs (SS) finish			
	15 <r<sub>d≤35 = 1 35<r<sub>d≤45 = 2</r<sub></r<sub>	51 / 56	3 10x10 Diamond st	uds (DD) finish / 15x15 l	Diamond studs (DD) finish			
	R _d >45 = 3	47 / 54	3 10x10 Riven (RT) f	nish / 15x15 Riven (RT)	finish			
	Ramp Test	VALUES:						
			00-00 PET- 6-1-1-1					
		6° ≤ R9 ≤ 10	,	•	AE AE DISCOSSI A SES			
	DIN 51130	10° < R10 ≤ 1	, ,		15x15 Plain finish (smooth)			
	(HS-KOBLENZ - DE)	19° < R11 ≦ 2 		10x10 / 15x15 Square studs (SS) and in Round studs (RC) 30x30 Rubber (R), 30x30 Riven (RT) 10x10 / 15x15 Riven (RT) and in Diamond studs (DD)				
		27° R12≤3						
		V5		15x15 Square studs (SS) and Riven (RT)				
Displacement volume /	DIN 51130/BGR 181	V6		10x10 Square studs (SS) and Riven (RT), 15x15 Round studs (RC)				
Expulsion space	(HS-KOBLENZ - DE)	V7	15x15 Diamond studs	,				
		V8	10x10 Round studs (R	C)				
Areas with bare-footed	DIN 51097 (HS-KOBLENZ - DE)	12°≤ A<18°	•	•				
	(HS-KOBLENZ - DE)	18°≤ B<24°			15x15 Plain finish (smooth)			
	(OEDANA LUC	400-1	30x30 Rubber (R), 30x					
	(CERAM - UK)	18°≤B<24°		, ,	ron (DT)+Caucas stricts (OC)			
	(CERAM - UK)	C ≥ 24°			ven (RT)+Square studs (SS)			
Į.	(HS-KOBLENZ - DE)	C ≥ 24º	1Ux1U / 15x15 Hound st	uas (HUJ+Diamond studs (D	D)+Riven (RT)+Square studs (SS)			



TopCer



Aerial view



Pressing





Lab control & testing



Selection



The Choice of Architects





www.topcer.com

EXPORT OFFICE:

Largo da Estação, 8 - 2º Fte - 2750-340 Cascais • Portugal Tel. +351 214 844 788/9 - Fax +351 214 841 091 Email: Lx@topcer.com

FACTORY:

Rua do Monte Grande 10, Zona Industrial de Oiâ - 3770-068 OIÃ • Portugal Tel. +351 234 722 395 - Fax +351 234 722 397 Email: av@topcer.com Cabrillo Boulevard - Santa Barbara, CA - USA

